



Small Bodies and Dust and SolSys Form. Working AGr 04 0 2006

Amara.L. Graps INAF-IFSI Italy



	ast November 2005 (Northeim). Results from systems analysis: (most broad overage of targets and most involved methods of study)					
↑ HOW →	1. How can we best optimise from observations, numerical experiments, laboratory simulations, further analysis of past mission data the science return of Rosetta?					
WHAT	3. What are the relative contributions of asteroidal dust, cometary dust, meteor streams, interstellanduster to extrasolar planets circumplanetary dust to the structure of the zodiacal dust cloud as a function of heliocentric distance, latitude (and time)?					
WHAT WHAT	6. What are the connections between TNOs, centaurs, trojans, comets and icy satellites and <u>what is the dynamical and</u> morphological structure of the Kuiper belt?					
Multi-working group • What drives the volca • How did Earth get its	9. What are the values and ranges of key properties of a significant number of small bodies to constrain the formation environment and evolution, e.g. density, bulk composition, mineral composition, isotopic, elemental, molecular composition, chemical and physical properties, dynamical evolution, etc.? questions: • Haven't specified particular institutes anism on Enceledus? s water? • Haven't drawn cross-links with other WGs yet					



1. What are the relative contributions of asteroidal dust, cometary dust, meteor streams, interstellar dust and circumplanetary dust to the structure of the zodiacal dust cloud as a function of heliocentric distance, latitude (and time)?

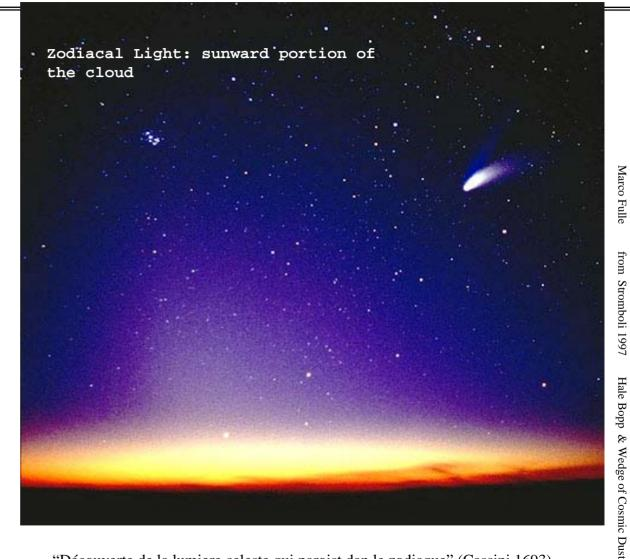
2. What is the dynamical and morphological structure of the Kuiper belt?



Contribution to Zodiacal Cloud?



1. What are the relative contributions of asteroidal dust, cometary dust, meteor streams, interstellar dust and circumplanetary dust to the structure of the zodiacal dust cloud as a function of heliocentric Weisatanan distatsionale "Dust in the 30 far System? and Other Planetary Systems" September 2005 Meeting, so today, the 30-year question still continues...



"Découverte de la lumiere celeste qui paroist dan le zodiaque" (Cassini 1693)





The interplanetary dust particles (IDPs), not only scatter solar light, the IDPs also produce thermal emission, which is the most prominent feature of the night sky light in the 5-50 micron wavelength domain (Levasseur-Regourd, A.C. 1996).

The total mass of the interplanetary dust cloud is about the mass of an asteroid of radius 15 km (with density of rho=2.5).

The interplanetary dust cloud has a complex structure. It has:

* at least 8 dust trails -- source is thought to be short-period comets, in particular the three asteroid families: Koronis, Eos, Themis, ...

Small Bodies and Lustand Bolsy's Formation Warking Golds Strartings (the a Frank age take a standard to but every planet in our solar system is



Lifetime:

Very short compared to the lifetime of the Sun.

The <u>main physical processes</u> "affecting" (destruction or expulsion mechanisms) IDPs are: expulsion by radiation pressure, inward Poynting-Robertson (PR) radiation drag, solar wind pressure (with significant electromagnetic effects), sublimation, mutual collisions, and the dynamical effects of planets.

If one finds grains around a star > $\sim 10^8$ years, then the grains must have been from recently released fragments of larger objects.

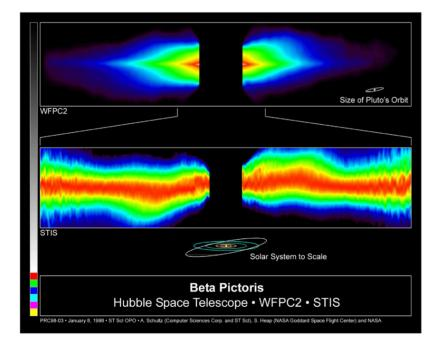
The zodiacal dust in our solar sytem is 99.9% latergeneration dust, 0.1% intruding ISM dust, and 0% primodial <u>grains from the Solar Sytem's formation (which is, instead</u> Small Bold & Kerolust httpsols a Formation (which is, instead April 24-26, 2006

Zodiacal Cloud



Beta Pic

This Wide Field Planetary Camera 2 image shows 1500 astronomical units, edge-to-edge of the disk. The flaring at the top of the right side of the disk shows that dust has been pulled above the dense plane of the disk beyond what is observed. June 22, 1995.



A detailed close-up view of the inner region shows a warp in the disk. These new details support the presence of one or more planets orbiting the star. The image was taken in September 1997. Why is knowing our dust cloud important?

-To Look "in": to understand what <u>extra-</u> <u>solar systems</u> might have beneath their dusty exterior.

-To Look "out" : peering through the haze; what is in our solar system, and what is the rest.

Small Bodies and Dust and SolSys Formation Working Group April 24-26, 2006






The largest sources of dust in our solar system are from the activities of asteroids and comets.



Eros

Comet Hale-Bopp



Small Bodies and Dust and SolSys Formation Working Group April 24-26, 2006



Contributions to Zodiacal Cloud?



One difficulty: We keep finding more dust sources <u>Other Lesser</u> Contributors

Interstellar dust
(outer solar system).

Kuiper belt dust

Circumplanetary dust

Beta-meteoroids

Jovian dust streams

Saturn dust streams


Debris (man-made)


Small Bodies and Dust and SolSys Formation Working Group April 24-26, 2006



Examples of Dust (and Debris)


SEM image of a porous chondritic IDP. [Jessberger, E.K. etal. 2001]





Chondritic IDP rigidly attached to a smooth, aluminum-oxide sphere created by a solid-fuel rocket motor. Each particle measures 6 microns in diameter. [NASA JSC Photo S-84-41340 From Flynn, 1994]

SEM image of a smooth chondritic IDP. [Jessberger, E.K. etal. 2001]





2) <u>Needed Data Sets</u> (for spatial distribution, number density, size, shape, structure, and material)

- Mission: In-situ Dust and Comet Flybys and Future Mission (Cosmic DUNE)
- Ground: Meteor surveys, Arctic/Antarctic Ice, and Stratospheric, photometry
- Laboratory: Dust (comet: Stardust), IDP Database (Houston), Polarization Studies (Levasseur-Regourd, Gustafson)

And <u>Needed Models</u> (for the temporal evolution and location in space):

- Empirical: Update of the Grün interplanetary complex (Dikarev), Kelsall
- Theoretical: Dynamical Evolution (Krivov, Landgraf, Liou, ...)

• Presently, the ESA Darwin mission is producing an open-Small Bodies and Dust and SolSys Formation Working Group April 24-26, 2006 urce toolkit for exo-system modeling, where the zodiacal



3) How do scientists select the needed data?

In-situ: some from the Web
Heidelberg: Galileo, Cassini
ESA (Earth vicinity): GORID, Proba

Meteor Surveys: from the Individual Scientists

Antarctic/Arctic Ice, Stratospheric: Houston


Laboratory data: from the Individual Scientists



Databases: In-situ Dust



Galileo Dust Detector System



Databases: Galileo (*), GORID (*), Pioneer 10/11 (*), HEOS-2 (?), Helios (?), Ulysses, Cassini, , Rosetta,

(*) Mission ended. Data archived.

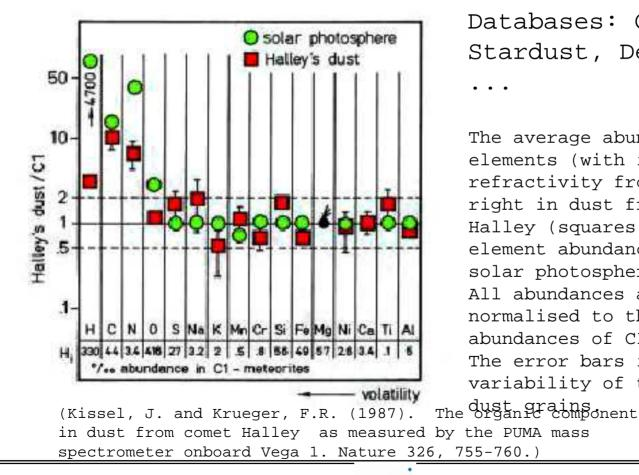
(r.i.p. 21.9.03)

Small Bodies and Dust and SolSys Formation Working Group April 24-26, 2006





Comet Halley Dust Elemental Abundance Compared to Solar



Databases: Giotto, VeGa, Stardust, Deep Impact,

The average abundance of elements (with increasing refractivity from left to right in dust from comet Halley (squares) compared to element abundances in the solar photosphere (circles). All abundances are normalised to the elementary abundances of C1 chondrites. The error bars indicate the variability of the measured



2. What is the dynamical and morphological structure of the Kuiper belt?





1. How can we best optimise from observations, numerical experiments, laboratory simulations, further analysis of past mission data the science return of Rosetta?

Rosetta: Europe's highest profile small bodies and dust space mission



Rosetta Orbiter



1. How can we best optimise from observati ons, numerical experimen ts, laborator V simulatio ns, further analysis of past mission data the science return of Rosetta?












OSIRIS (Optical, Spectroscopic, and Infrared Remote Imaging System): A wide-angle camera and a narrow-angle camera to obtain high-resolution images of the comet's nucleus and asteroids.



VIRTIS (Visible and Infrared Thermal Imaging Spectrometer): Maps and studies the nature of the solids and the temperature on the surface of the nucleus. Also identifies comet gases, characterises the physical conditions of the coma and helps to identify the best landing sites.

MIRO (Microwave Instrument for the Rosetta Orbiter): Used to determine the abundances of major gases, the surface outgassing rate and the nucleus subsurface temperature. It will also measure the subsurface temperatures of the asteroids that it approaches and will search for gas around them.

ROSINA (Rosetta Orbiter Spectrometer for lon and Neutral Analysis):Two sensors will determine the composition of the comet's atmosphere and ionosphere, the velocities of electrified gas particles, and reactions in which they take part. It will also investigate possible asteroid outgassing. COSIMA (Cometary Secondary Ion Mass Analyser): Will analyse the characteristics of dust grains emitted by the comet, including their composition and whether they are organic or inorganic.

MIDAS (Micro-Imaging Dust Analysis System): Studies the dust environment around the asteroids and comet. It provides information on particle population, size, volume and shape.

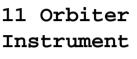
CONSERT (Comet Nucleus Sounding Experiment by Radiowave Transmission): Probesthe comet's interior by studying radio waves that are reflected and scattered by the nucleus.

GIADA (Grain Impact Analyser and Dust Accumulator): Measures the number, mass, momentum and velocity distribution of dust grains coming from the nucleus and from other directions (reflected by solar radiation pressure).

RPC (Rosetta Plasma Consortium): Five senors measure the physical properties of the nucleus, examine the structure of the inner coma, monitor cometary activity and study the comet's interaction with the solar wind.

RSI (Radio Science Investigation): Shifts in the spacecraft's radio signals are used to measur the mass, density and gravity of the nucleus, define the comet's orbit and study the inner coma. Also used to study the solar corona during the periods when the spacecraft, as seen from Earth, is passing behind the Sun.





S







Rosetta Lander





10 Lander

Tnstruments

MUPUS (Multi-Purpose Sensors for Surface and Subsurface Science): Uses sensors on the lander's anchor, probe and exterior to measure the density, thermal and mechanical properties of the surface.

ROMAP (Rosetta Lander Magnetometer and Plasma Monitor): A magnetometer and plasma monitor to study the local magnetic field and the comet/solar wind interaction.

COSAC (Cometary Sampling and Composition experiment): One of two evolved gas analysers. It detects and identifies complex organic molecules from their elemental and molecular composition.

MODULUS PTOLEMY: Another evolved gas analyser which obtains accurate measurements of isotopic ratios of light elements.

SD2 (Sample and Distribution Device): Drills more than 20 centimetres into the surface, collects samples and delivers them to different ovens or for microscope inspection.

ROLIS (Rosetta Lander Imaging System): A CCD camera to obtain high-resolution images during descent and stereo-panoramic images of areas sampled by other instruments. SESAME (Surface Electrical, Seismic and Acoustic Monitoring Experiments): Three instruments to measure properties of the comet's outer layers. The Cometary Acoustic Sounding Surface Experiment measures the way sound travels through the surface. The Permittivity Probe investigates its electrical characteristics and the Dust Impact Monitor measures dust falling back to the surface.

APXS (Alpha X-ray Spectrometer): Lowered to within 4 centimetres of the ground, it detects alpha particles and X-rays which provide information on the elemental composition of the comet's surface.

CONSERT (Comet Nucleus Sounding Experiment by Radiowave Transmission): Probes the internal structure of the nucleus. Radio waves from the CONSERT experiment on the orbiter travel through the nucleus and are returned by atransponder on the lander.

ÇIVA: Six identical micro-cameras take panoramic pictures of the surface. A spectrometer studies the composition, texture and albedo (reflectivity) of samples collected from the surface.






1. How can we best optimise from	Rosetta represents an enormous investment of European resources.
observati ons, numerical experimen ts, laborator y	The question to optimize is a "how" question, much better suited for an ISSI workshop.
simulatio ns, further analysis of past mission data the science return of Rosetta?	The last full workshop on Rosetta science (not counting the Rosetta Science Meetings) was in 2003 in Capri, to discuss the new baseline/targets. Therefore, another workshop soon should be considered.

Small Bodies and Dust and SolSys Formation Working Group April 24-26, 2006



Rosetta Science







Conet 67P/Churyumov-Gerasimenko

Diameter of nucleus - estimated (km) 4 6.6 Minimum distance from Sun (million km) 186 Maximum distance from Sun (million km) 857 0.6 Orbital inclination (degrees) 7.1 Year of discovery 1969

Comet approach (January-May 2014)

Comet mapping/characterisation (August-October 2014)


Landing on the comet (November 2014)

Escorting the comet around the Sun (November 2014 - December 2015



Rosetta Science





On the outward leg of its ten-year trek to Comet 67P/Churyumov-Gerasimenko, Rosetta will make two excursions into the main asteroid belt. The two asteroid targets are: 21 Lutetia and 2867 Steins.





21 Lutetia belongs to the newly discovered sub-class of hydrated M-asteroids (see reflectance spectra).

21 Lutetia is supposed to be a parent body of iron meteorites, but IR spectrum shows similarity with carbonaceous chondrites (CV). At some rotational phases in the reflectance spectra, hightemperature silicates can be seen, indicative of a hydrated or oxidized state (uneven layer?)



Rosetta Science (including...)



Monitoring Comet 67P/churyumov-Gerasimenko astrometric position activity as a function of heliocentric distance short-term variability long-term variability (perihelion+aphelion) rotational properties of the nucleus coma morphology and colour production rates coma gas species (CN, C2, C3, NH2, CO, HCN) production rates of dust coma dust-to-gas mass ratio dust flux

Monitoring Asteroids 21 Lutetia and 2867 Steins Composition / diameter/ rotation

Observatories

ESO (European Southern Observatory) IRAM (Institut de radioastronomie millimetrique) (gas) MPI-Radioastronomie bolometer array (dust) Galileo Telescope (TNG) 1.8m Asiago Telescope SOHO/SWAN <u>Databases</u> osculating orbital elements (JPL) species line profiles old observations of comet 67P (e.g. IUE, Nancay) old observations of asteroids (e.g. IRAS)

standard stars (reference spectra) extinction coefficients

Models

Radiative transfer --> line intensities --> gas production rate Gas dynamical 3D model (Crifo et al, 2004) Dust velocities --particles in gas flow (Weiler et al 2003) --> dust mass production rate coma model --> water production rate

Laboratory

IR emission lines from molecules laboratory-condensed dust analogues --> Table of Physical Properties of dusts (Rietmeijer)









Tasks for the First Meeting of the EUROPLANET Small bodies and Dust Working Group

2). deviae we compose the construction of past mission data the science return of Rosetta? (Networking within EUROPLANET)

2. Which specific parameters of major interest to understand the history of the solar system should be addressed through a detailed space mission to a Near Earth object, and which instruments are required? (Networking within EUROPLANET)

3. What are the relative contributions of asteroidal dust, cometary dust, meteor streams, interstellar dust and circumplanetary dust to the structure of the zodiacal dust cloud as a function of heliocentric distance, latitude (and time)? (Ongoing activity, networking within EUROPLANET)

4. How representative are the comets that were intensively studied or that will be intensively studied, of the whole population of comets in space and time (i.e. everywhere in the solar system, now and in the past)? (Ongoing activity, networking within EUROPLANET)

5. How to better understand the physical processes taking place in dusty rings? How to extend the current physics of dusty rings of giant planets to the hypothetical martian dust rings? (Ongoing activity, networking within EUROPLANET)





Tasks for the First Meeting of the EUROPLANET Small bodies and Dust Working Group

2) define science cases continued.

6. What are the connections between TNOs, centaurs, trojans, comets and icy satellites and what is the dynamical and morphological structure of the Kuiper belt?

7. What are the physical/chemical processes leading to distant activity, outbursts, splitting and disruption of cometary nuclei?

8. To which extent have the interstellar grains preserved their pristine properties and to which extent have they been processed in the cometary nucleus?

9. What are the values and ranges of key properties of a significant number of small bodies to constrain the formation environment and evolution of these bodies, e.g. density, bulk composition, mineral composition, isotopic, elemental, molecular composition, chemical and physical properties, dynamical evolution, etc.?



Ordering Science Cases



Targets/		2 NEO	3 Zody		5 dusty	6	7 comet	8 IS in	9 form	
Cases	1 Rosetta	mission	cloud	4 comets	rings	connexns	phenom	comets	environ	SUM
Small Moo	ons		X		X	X			X	4
KBO/TNC	X		X	X		X	X		X	5
Comets	X		X	X		X	X	X	X	7
Asteroids	X		X			X			X	4
NEOs		X				X			X	3
Rings	X				X					2
Dust	X		X		X	X	X	X		6
Sum	5	1		5 2	2	3 6	5	3	2 5	5

Ordering by a Systems Approach





	1 Decette	2 NEO	3 Zody	1 comoto	5 dusty	6	7 comet	8 IS in	9 form	CUM
	1 Rosetta	mission	cloud	4 comets	rings	connexns	phenom	comets	environ	SUM
Method										
Ground-based	X		X	X	X	X	X		X	7
Space-based	X		X	X	X	X	X		X	7
In-situ	X	X	X	X	X		X	X	X	8
Database	X	X	X	X	X	X	X		X	8
Modeling	X	X	X		X	X	X	X		7
Lab	X		X		X	X		X	X	6
Sum		5	3	6	4	6	5	6	3	5



Expertise in Building Instruments in Europe (for small bodies and dust)



SOME INSTITUTES WITH EXPERTISE IN BUILDING INSTRUMENTS WHICH ARE OF INTEREST FOR SMALL BODIES AND DUST IN EUROPE:

Near-UV, Visible, NIR imagers: Lindau; Marseilles; Orsay (IAS); DLR/Berlin UV spectrometers: Aeronomie/France(IPSL-UPMC) Visible spectrometry: IASF/Rome; IFSI/Rome; Observatoire de Paris-Meudon Microwave spectrometry: Observatoire de Paris-Meudon Dust spectrometry: Lindau Gas spectrometry: CETP/France(IPSL); Lindau Radar type instruments: Aeronomie/France(IPSL-UPMC); Grenoble; Lindau; Rome Atomic force microscopy: Graz/Austria; ESTEC Dust impact instruments: Univ. Naples; Capodimonte Obs. Naples; Heidelberg; TU Muenchen; Open Univ./UK Plasma instruments: LPCE/Orléans Gas chromatography: Open Univ./UK; Aeronomie/France(IPSL-UPMC); LISA/France; Lindau Magnetometer: IC/London; Braunschweig; Orléans Energetic particle instruments: Toulouse; Mainz; IRF/Kiruna; IFSI/Rome; CETP/France(IPSL); Lindau Radio science: DLR/Germany; Univ. Rome



Laboratory Experiments Expertise in Europe (for small bodies and dust)



SOME INSTITUTES WITH LABORATORY EQUIPMENT:

Capodimonte Obs. Naples/Univ. of Parthenope: dust production, processing and analysis MPIK Heidelberg, Open Univ./UK; Univ. of Kent/UK; TU Munich: Dust impact simulation TU Braunschweig; TU Munich; Univ. Jena: Dust coagulation experiments Aeronomie/France(IPSL-UPMC), LPCE/Orléans: light scattering exp. for dust and regoliths; dusty plasma exp. MPE Garching: dusty plasma exp. Leiden: interstellar dust analogues

